





SODA SANAYİİ A.Ş.

Investor Relations Presentation



Content




1. Executive Summary

- Şişecam Overview
- Chemicals Business Line in Şişecam

2. Soda Sanayii A.Ş.

- Overview
 - Summary
 - Presence in the Global Soda and Chromium Chemicals Industry
 - History & Development
 - Vision & Strategy
 - Competitive Advantages
 - Corporate Structure
 - Financial Highlights
- Operating Profile
 - Industry Dynamics
 - Global Soda Ash Players and Capacities
 - Operating Territory & Soda Ash Capacities
 - Product Portfolio
 - Production & Sales
 - Major Investments
 - Technology and Environment











Executive Summary *Şişecam Overview*

Executive Summary

Şişecam is a conglomerate in Turkey...

- Founded by İşbank in 1935
- Operational in : Flat glass , Glass Packaging, Glassware and Chemicals
- Present in 13 countries: Turkey, Russia, Bulgaria, Egypt, Georgia, Bosnia Herzegovina,
 Romania, Ukraine, Italy, Germany, Slovakia, Hungary and India with exports to 150 countries
- Annual production of 3.6 million tons of glass and 1.98 million tons of soda ash
- Mcap of US\$ 1,95 billion (May 2014), 28% of its shares are listed on BIST (SISE.IS) and 72% held by İşbank
- Annual Sales exceeding US\$ 3 billion
- Alliances with global players
- Şişecam's Moody's rating is «Ba1» and S&P rating is «BB+»







History



2013's ONWARDS TO BE AMONG THE TOP 3 **PRODUCERS GLOBALLY** 2000's .. * Regional leadership achieved **GLOBAL VISION** * Higher market share regionally 1990's.. * Reaching world-class volumes **INVESTMENT** * Efficient Management Structure **RESTRUCTURING** * Investments abroad 1960 - 1990 * Expansion of product range * State-of-the-art technologies, institutional R&D **STRONG GROWTH** * "The World is our Market" 1935 - 1960 **ESTABLISHMENT AND SINGLE** * Glassware and container production at Paşabahçe **PLANT STAGE** * Modest Growth

Mission, Vision and Strategy



Mission

Şişecam is a company that respects people and nature with its high quality and value added products.

Vision

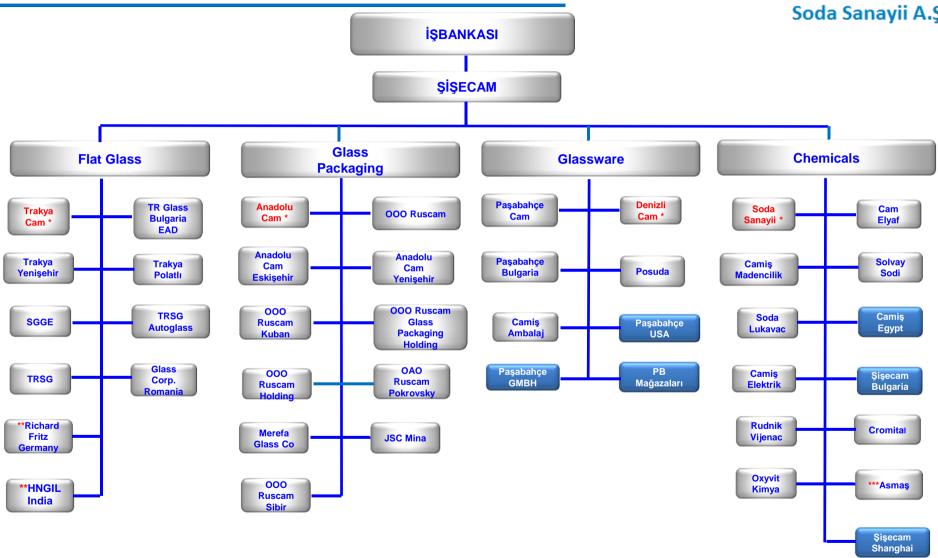
To become the leader of its habitat covering the neighborhood countries in its activity fields.

Strategy

Rapid profitable growth through both inorganic & organic expansion with a wide array of product portfolio.

Şişecam Overview - Group Corporate Structure





Sisecam has four main lines of business and side activities that primarily support the core operations. Vertical integration guarantees stringent quality control.

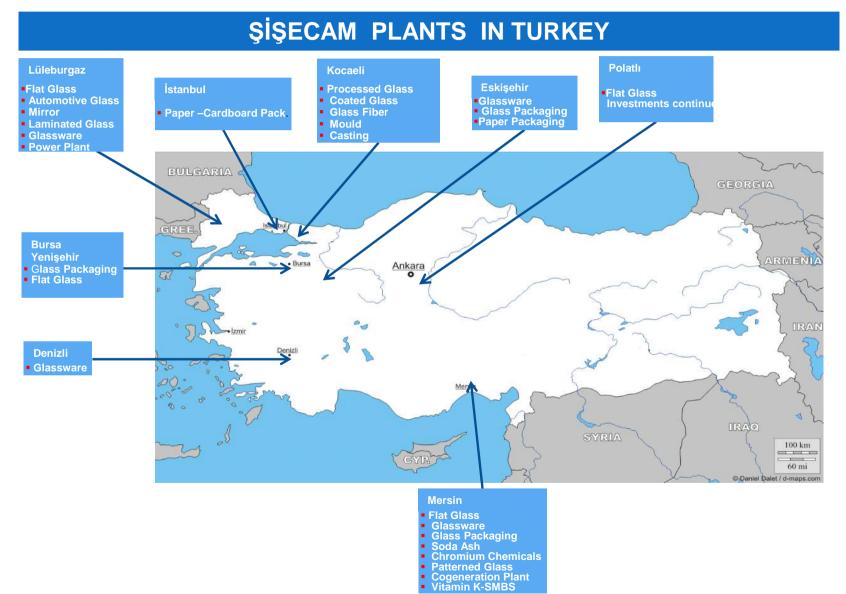
The group is managed by highly-experienced professionals long associated with the company. The level of institutionalization and stability are valuable assets of the group.





Şişecam Overview - Operating Territory





Operating Territory - International







Group Consolidated Key Indicators

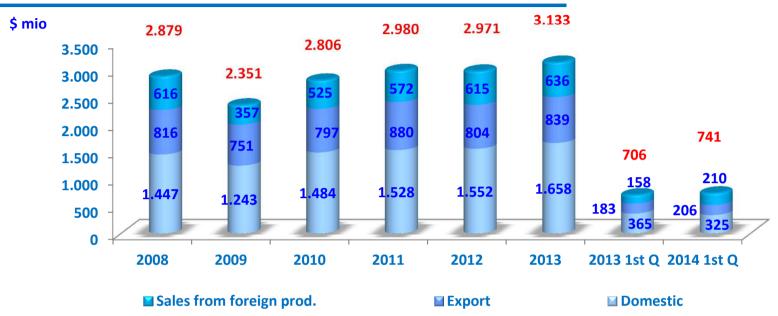
ŞİŞECAM							
\$mn	2009	<u>2010</u>	<u>2011</u>	2012	2013	2013 1st Q	2014 1st Q
Net Sales	2.357	2.806	2.980	2.971	3.133	706	741
EBITDA	446	678	758	539	643	113	165
Net Fin. Debt	606	254	315	543	765	617	**827
Current Ratio	2,48	3,07	2,79	1,81	2,55	1,9	2,49
Liabilities/Assets	0,45	0,38	0,38	0,36	0,42	0,37	0,42
Shareholder's Equity	2.465	2.682	2.729	3.148	3.105	3.251	*3.100
Gross Margin (%)	21,2	31,2	35,6	25,6	28,3	24,7	30,0
EBITDA (%)	21,4	24,2	25,4	18,5	20,5	16,0	22,3
Net Income	72	275	378	185	239	48	60
Net Income Margin(%)	3,1	9,8	12,7	6,2	7,6	6,8	8

^{*}In TL terms shareholder's equity has not decreased.

^{**}The Net Debt increase is mainly due to heavy CAPEX period held in period 2013-2014.

Sales



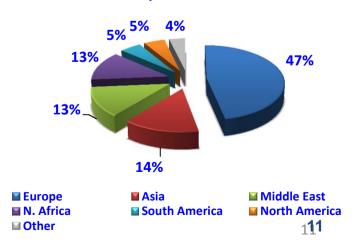


Top 10 Exported Countries as of 2014 1st Q

Italy	12%
France	7%
Egypt	5%
Bulgaria	5%
China	5%
United Kingdom	4%
Germany	4%
Brasil	4%
USA	4%
Lebanon	4%

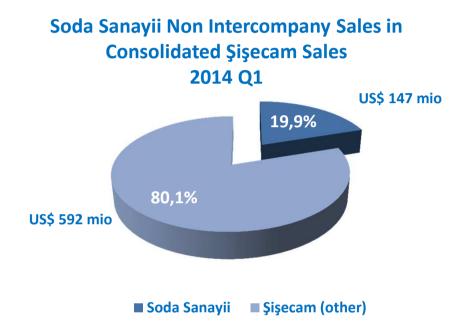
- Exports of \$839 million in 2013 and \$206 million in 2014 1st Q to more than 150 countries
- Eurozone still accounting for more than half of exports
- Top 10 countries constitute 51% of the total exports in 2013 and %54 as of 2014 1st Q.

Consolidated Export Breakdown 2014 1st Q



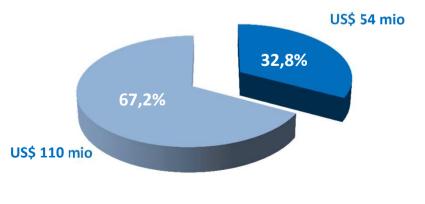
Executive Summary - Chemicals Business Line in Şişecam





Chemicals Business account for % 22,8 of consolidated Şişecam sales. Within chemicals segment Soda Sanayii A.Ş. is the flagship company with %20 share in the total sales of Şişecam.









SODA SANAYİİ A.Ş. Overview



- Soda Sanayii engaged in production of soda ash, chromium compounds and derivatives
 is one of the flagship companies of Şişecam.
- It is the **4**th largest soda ash producer in Europe and **10**th globally. Soda Sanayii is the biggest Sodium Dichromate and Basic Chromium Sulphate producer in the world.
- 90% owned by Şişecam and group companies, 10% listed at BIST (ticker symbol SODA)
 with a current market cap of US\$ 760 million (as of May 23rd, 2014)
- An aggregate soda ash production capacity of 2.06 million tons per annum in Turkey,
 Bosnia Herzegovina and Bulgaria .



Presence in Global Soda Ash and Chromium Chemicals Market



Annual Sales Distribution (%)*						
	Turkey	Export				
Soda Ash**	37	63				
Chromium Chemicals***	17	83				

Global Ranking						
	Europe	World				
Soda Ash	4	10				
Chromium Chemicals	1	1				

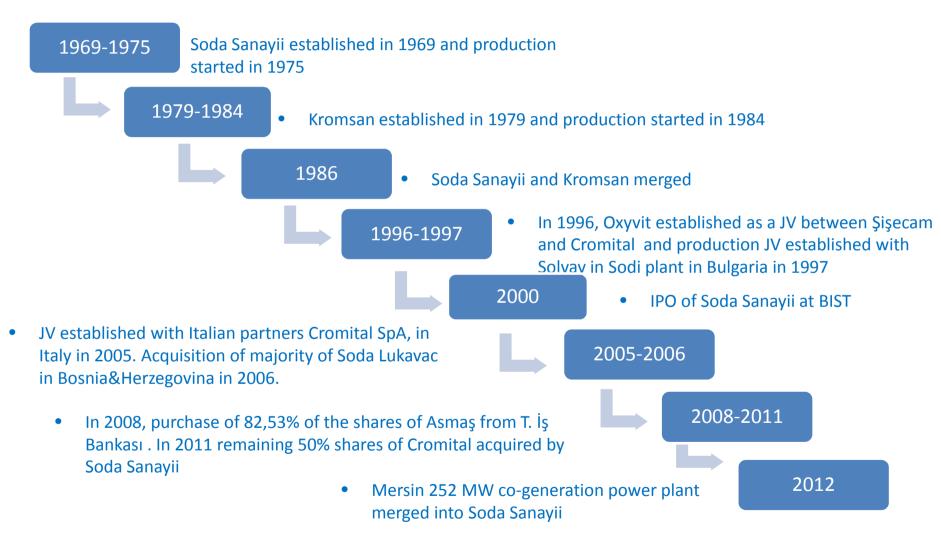
(*) As of March 2014

(**) Including inter-company sales

(***) BCS

History and Development







VISION:

Soda Sanayii is a major soda ash supplier, aiming to strengthen its position in global soda ash market and leading chromium chemicals supplier, targeting strong leadership in its all activities in global chromium chemicals market.

- Sustainable and profitable growth
- Strengthening our position among the leading players

- **STRATEGIES**: Geographical expansion
 Utilization of synergies from acquisitions and strategic partnerships
 - Supporting profitability with continuous cost reduction
 - Improving the product portfolio with value added products
 - Partnership approach and reliable solution provider for customers

Competitive Advantages

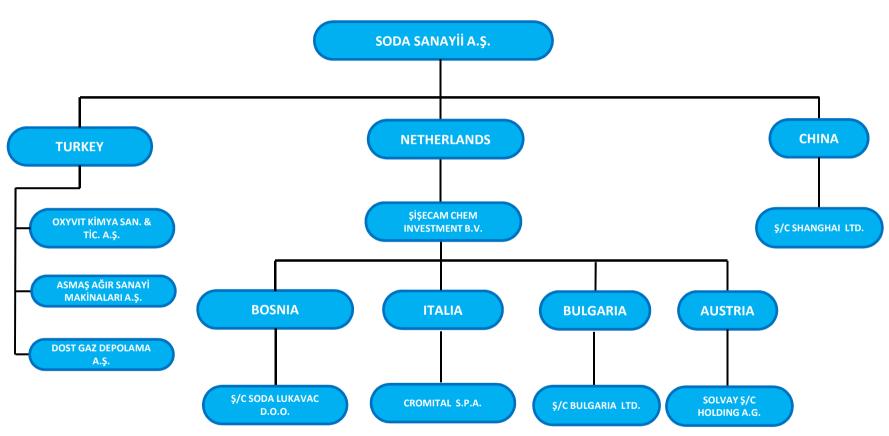


- Strong technological know-how
- Financial strength
- Market generation experience in developing markets
- Wide distribution channels
- Consistent high quality products and services
- Experienced and qualified technical teams
- Own raw material supply for Soda Ash production
- Environmentally friendly processes and high HSE performances.

Soda Sanayii will continue to be one of the most reliable global suppliers.

Corporate Structure of Soda Sanayii





Soda Sanayii's Financial Highlights



Soda Sanayii Consolidated Financial Highlights								
\$mn	<u>2008</u>	<u>2009</u>	<u>2010</u>	<u>2011</u>	<u>2012</u>	<u>2013</u>	2013 Q1	2014 Q1
Net Sales	499	403	440	522	660	738	181	185
EBITDA	83	75	91	139	125	171	34	54
Net Financial Debt	132	75	27	-0,3	4	44	9	5
Current Ratio	1,54	1,54	2,08	1,96	1,75	2,78	1,88	3,23
Liabilities/Assets	0,43	0,41	0,35	0,35	0,29	0,31	0,28	0,28
Gross Margin (%)	20,1	23,2	23,2	28,7	20,5	20,5	19,1	27,6
EBITDA (%)	16,6	18,6	20,7	26,6	18,9	23,2	18,7	29,2



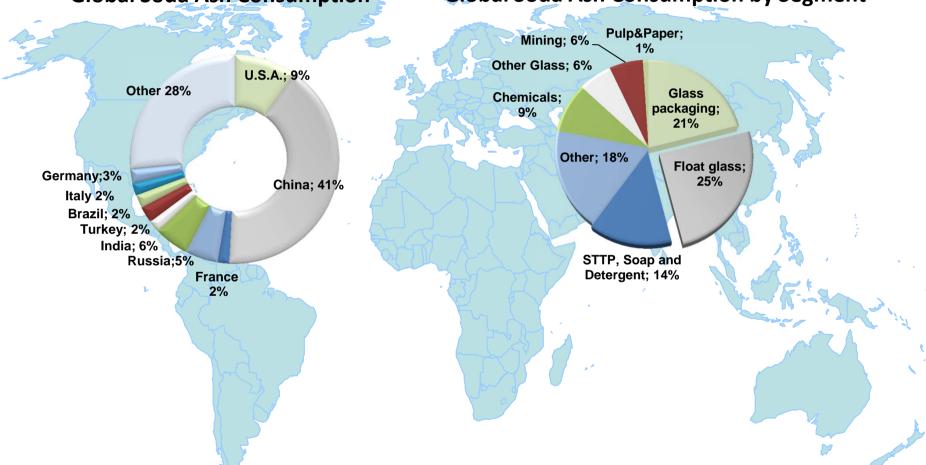


SODA SANAYİİ A.Ş. Operating Profile

Global Soda Ash Industry Dynamics



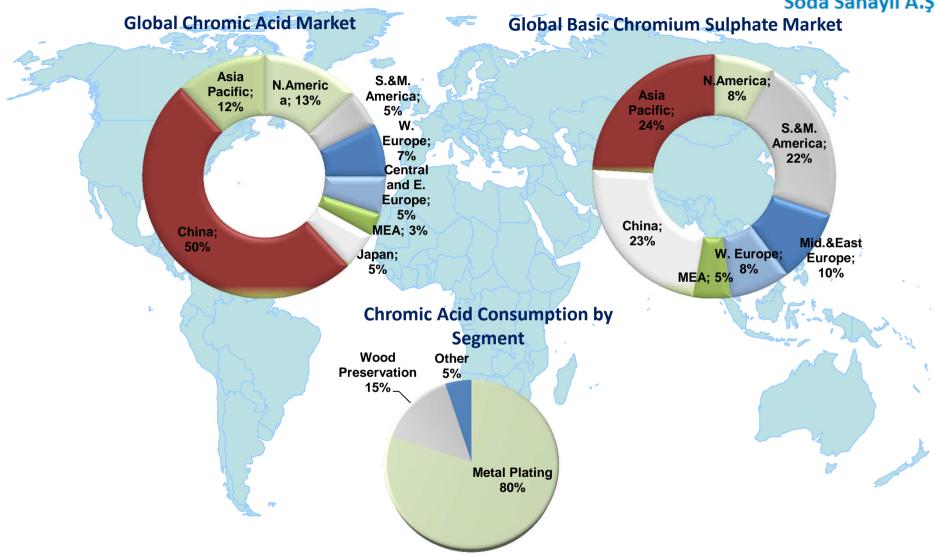




- Annual soda ash production is 56 million tons and apprx. 41% is consumed by China.
- China is the largest soda ash producer.

Global Chromium Chemicals Industry Dynamics

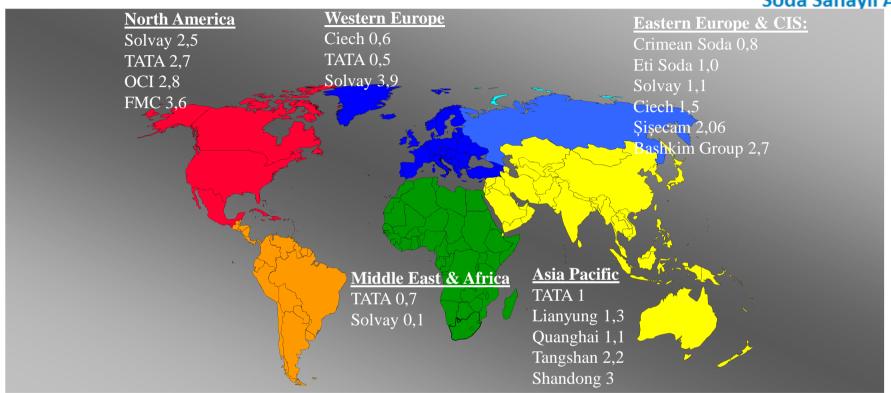




- %100 of Basic Chromium Sulfate production is consumed by leather industry.
- %80 of Chromic Acid production is consumed by metal plating industry.

Global Soda Ash Players and Capacities (Million Tons)

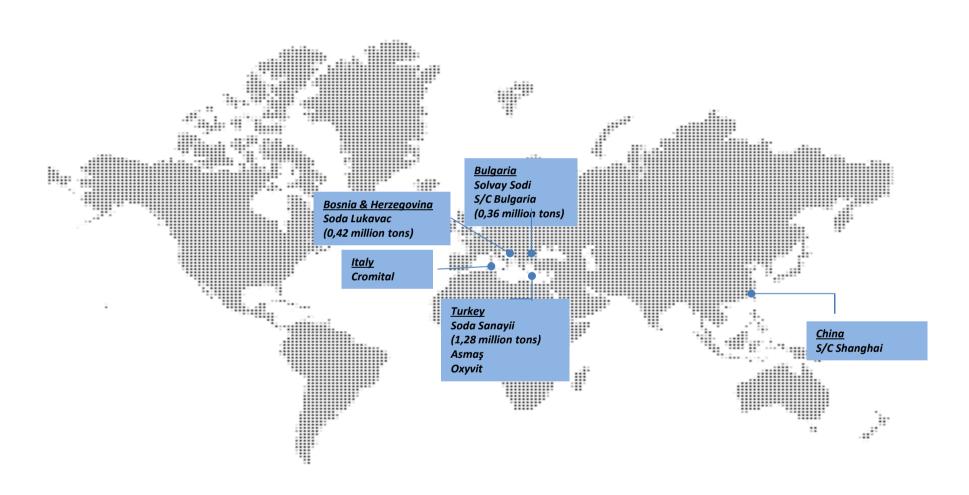




World Soda Ash demand is growing at an average annual rate of almost %3 per year.

Operating Territory & Soda Ash Capacities





Soda Sanayii Products



Soda Ash:

- Dense Soda Ash
- Light Soda Ash
- Sodium Bicarbonate





Chromium and Derivatives:

- Sodium Bichromate
- **Basic Chromium Sulphate**



- **Chromic Acid**
- **Chrome III Products**



Raw material for:

- Glass
- **Detergents**
- Chemicals
- Food
- Feedstock
- Textile

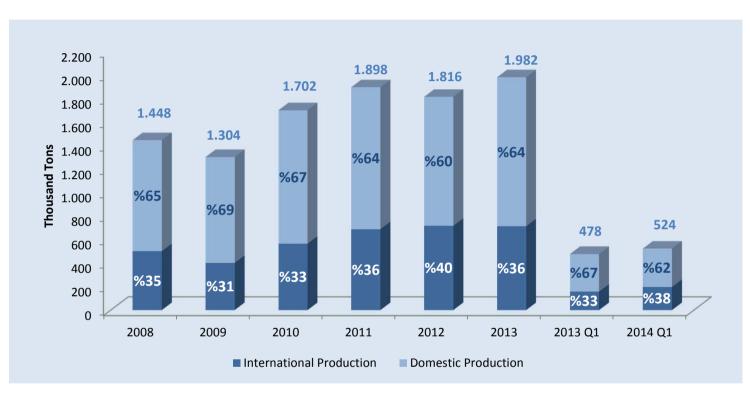
Raw material for:

- Leather
- **Wood Preservation**
- **Metal Plating**
- Paper
- **Chemical Industries**



Soda Sanayii - Soda Production

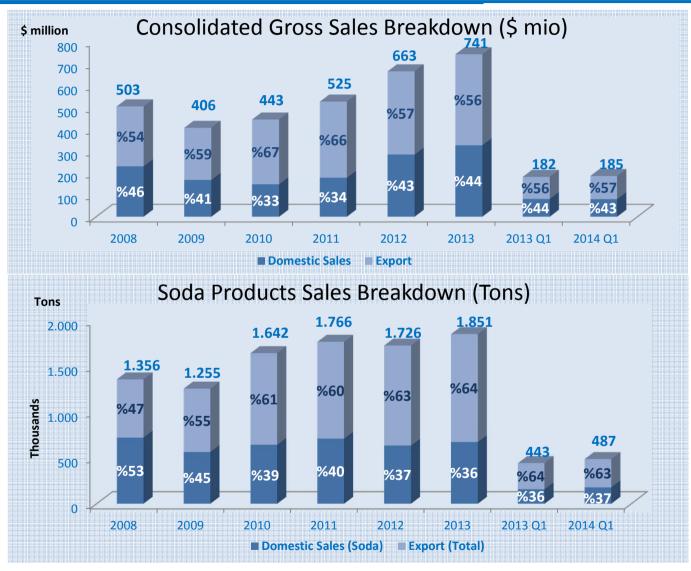




- With the partnerships established in Bulgaria and Bosnia, contribution of non-domestic production has increased. In 2014 Q1, 38% of the total soda ash production was realized outside Turkey.
- Total soda production has increased approx. %10 in 2014 Q1 as compared to 2013 Q1.

Soda Sanayii A.Ş. - Sales

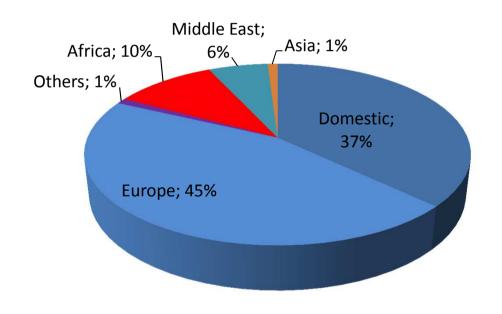




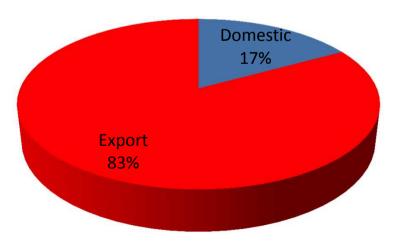
• In 2013, sales were made in 75 countries throughout the world.



Soda Sales by Geography



Chromium (BCS) Sales by Geography



Major Investments



- 70 ktpa soda ash capacity expansion project has been completed.
- 35 ktpa Sodium Bicarbonate capacity expansion has been completed.
- New steam turbine installation for energy saving is going on.
- Chrome Chemicals plant capacity expansion project has been completed.

Technology and Environment



- Soda Sanayii is committed to managing all its activities, so as to provide a high level of protection to the environment and to the health and safety of its employees, customers and neighbors.
- Soda Sanayii applies the best available technology to utilize all kinds of sources optimally and complies with legal requirements and supports the principles of the global chemical industry's Responsible Care programme.



Contact Details



Soda Sanayii A.Ş.

iş Kuleleri, Kule – 3 34330 4.Levent – İstanbul Turkey

Tel: (+90) 212 350 50 50 Fax: (+90) 212 350 58 60 www.sodakrom.com

Burhan Ergene

Chief Executive Chemicals

bergene@sisecam.com

Tel: (+90) 212 350 35 50 Fax: (+90) 212 350 45 50

Cihan Sırmatel

Finance Director

csirmatel@sisecam.com

Tel: (+90) 212 350 35 92 Fax: (+90) 212 350 45 92



